

Take charge of your business with PULSE Dashboard Reporting Software

Customer Service Module

PULSE DASHBOARD is revolutionary software that lets you leverage your Macola® investment in a new way —with real-time display of vital business metrics, and detailed analysis with the click of a mouse. You will be able to track critical factors for your business, on-screen and real-time. Other PULSE modules include Financial, Customer Service, Sales and Marketing, Inventory, Purchasing, Production and Material Requirements.

PULSE Dashboard adds value to your Macola® investment

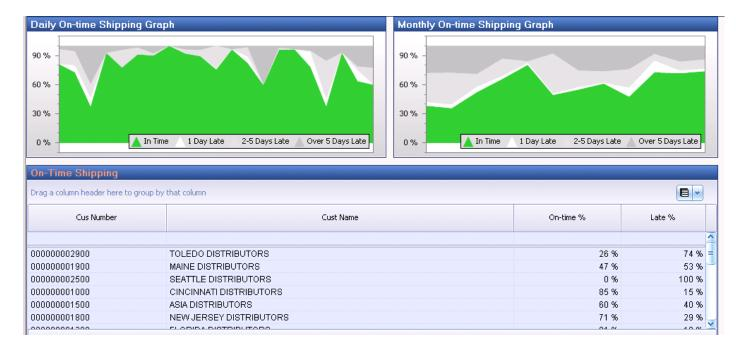
- Manage with real-time data, on-screen, company-wide, all the time
- Inconsistencies between reports from different departments are eliminated
- Important metrics not found in standard Macola® software
- One-click drill-down to view details & One-click report writer generates custom reports
- Export all data to Excel/printer/PDF/e-mail
- Installation & training in an afternoon

PULSE Customer Service gives you capabilities not available elsewhere

- On-time Shipping A graph in addition to a detailed chart with drill-down
- Items Causing Shortages This screen time-phases your customer orders versus pending replenishment production or purchase orders. It displays customer orders that cannot be shipped by the customer's requested ship date.
- Top Credit Memo Customers and Items See those customers and inventory items that generate the most credit memos.
- All of the screens and charts from the Executive module for that track bookings, shipments and gross margin with comparisons to the prior year and budget.
- Create Customer Orders in Macola from PULSE Dashboard.
- Drill-down into any metric to view the underlying details.
- The PULSE Column Chooser allows you to select just the columns you want to display.
- Sort and/or filter on any column.
- Screens can be maximized for easier viewing.
- Anything you see on the screen can be exported to Excel or PDF, printed or e-mailed from PULSE Dashboard.

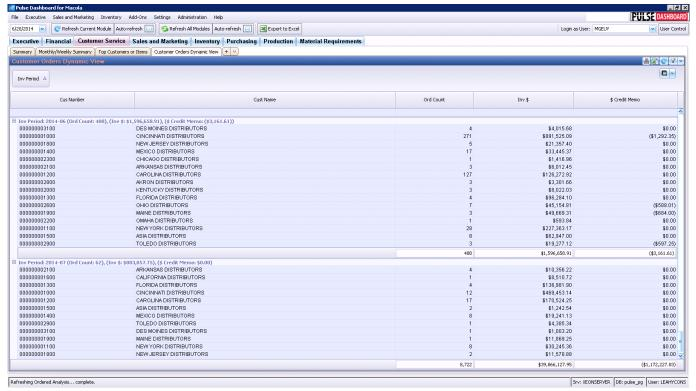
PULSE measures On-time Shipping

All graphs and charts offer full drill-down for further analysis, printing, exporting to excel or e-mailing.



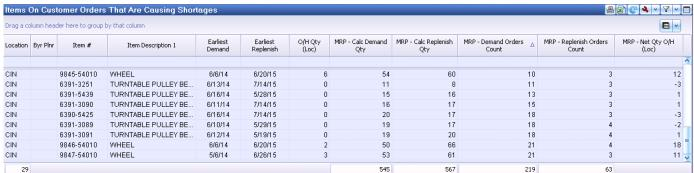
PULSE can easily Summarize Order Information by Customer by Period

Using the Customer Order Dynamic View detailed reports can be created to show many levels of detail for new orders entered or invoiced orders. This can be by Item, Customer, Product Category, Salesperson or Period.

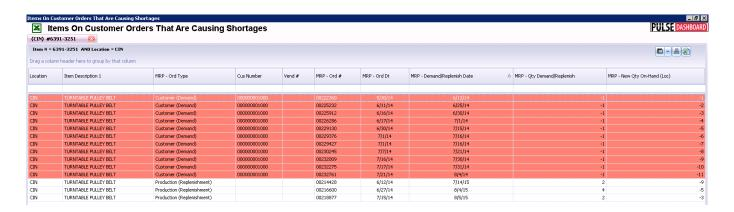


PULSE pinpoints Inventory Items Causing Shipping Shortages

This unique screen is an 'MRP system' just for customer orders that need to be shipped. For example, you may want to review items scheduled to ship over the next 14 days for which you do not have sufficient on-hand quantities or a production order or purchase order that will replenish your inventory to meet the customer's requested delivery date.

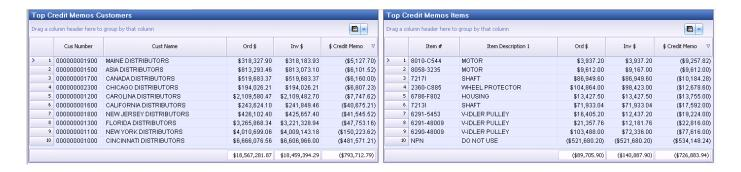


By drilling-down on an item, you will see a time-phased list of customer orders along with associated replenishment production orders or purchase orders. The result is an effective way to manage customer order shortages.



PULSE tracks credit memos by Customer and Item

Credit memos can indicate if your customer is ordering the wrong product, if you shipping them the wrong product, if the product is damaged in shipping, if your customer is damaging the product, etc. You can drilldown to view or print the details.

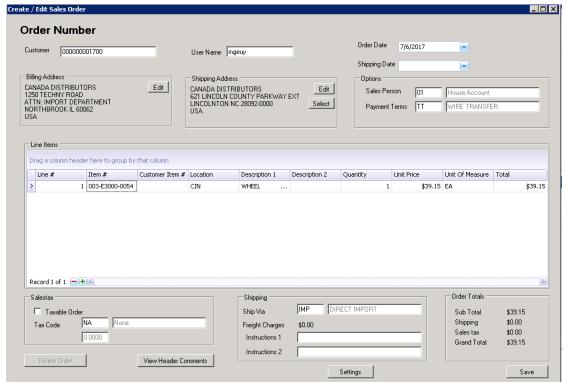


Create Customer Orders in Macola from Pulse Dashboard

The ability to add a Purchase Order, POP Production Order or a Customer Order from PULSE Dashboard to Macola is available. On any Item Number or Customer Number listed on any report simply rt-click to display the menu listing Macola Processes and the User has the ability to enter a Customer Order for the item. Additional items may also be added to the order as needed. This process is available from any report in any module that displays the Item Number or Customer Number column.



When the User selects the option to Create OE Order, a screen is displayed to enter the Customer, Item Number, quantity and price to order. When finished, select Save and the Order is added to Macola where it is processed as any other order would be.



For questions or to schedule a demonstration, call Terry Lanham in Cincinnati at (513) 723-8091

Visit www.PulseDashboard.com

©Copyright 2016 Leahy Consulting, Inc. 441 Vine Street – suite 4100 Cincinnati, Ohio 45202 Founded in 1981, Leahy Consulting helps manufacturers and distributors significantly improve their accounting information systems and workflow.

The Esta Group is a consortium of authorized Macola resellers in Ohio, Michigan, Iowa, California & Australia.

