

Take charge of your business with PULSE Dashboard Reporting Software

Executive module - sample screens

PULSE DASHBOARD is revolutionary software that lets you leverage your Macola® system in a new way — with real-time display of vital business metrics, and detailed analysis with the click of a mouse. You will be able to track critical factors for your business, on-screen and real-time. Other modules include Customer Service / Shipping, Inventory Control, Purchasing, Financial Control, Production and MRP Planning.

PULSE Dashboard adds value to your Macola® investment

- Manage with real-time data, on-screen, company-wide, all the time
- Inconsistencies between reports from different departments are eliminated
- Important metrics not found in standard ERP software
- One-click drill-down to view details & One-click report writer generates custom reports
- Export all data to Excel/printer/PDF/e-mail
- Installation & training in an afternoon



The Executive module offers:

- Customer bookings and shipments tracking for this year vs. last year vs. budget
- Sales margin tracking
- Orders to be shipped by the end of the month to maximize revenue
- Aging of A/R, A/P and purchase orders
- Key balance sheet accounts monitoring
- General ledger accounts for vendors, department, employees and expense monitoring
- Custom Tabs allow you to view the performance of key customers, customer types, items, product categories, shipping locations, sales persons, sales territories and outside agents.

PULSE tracks sales & bookings by day/month vs. last year vs. budget



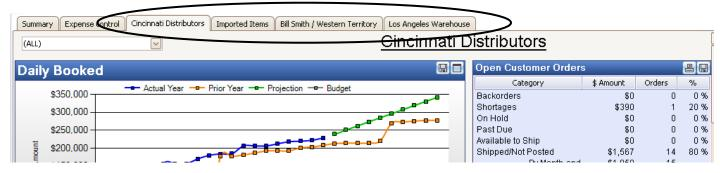
PULSE focuses your attention on orders to be shipped to maximize sales

To maximize your sales each month, it is important to know the status of each unshipped order. PULSE allows you to better focus on each category of unshipped orders. For example, someone can be assigned to research why some orders were not shipped on time.

	\$ Overall	\$ Avail to Ship	\$ Backorders	\$ Shortages	\$ On Hold	\$ Not Posted	Orders	%
Thru Today	\$97,193	\$37,597	\$28,566	\$13,540	\$0	\$17,490	36	5
Tomorrow thru M/E	\$21,082	\$2,090	\$5,274	\$13,717	\$0	\$0	53	1
Subtotal M/E	\$118,274	\$39,687	\$33,840	\$27,257	\$0	\$17,490	114	
Next 30 Days	\$431,421	\$98,369	\$24,371	\$211,433	\$0	\$97,248	660	21
Next 60 Days	\$825,517	\$314,982	\$0	\$509,440	\$0	\$1,094	985	39
Over 60 Days	\$729,245	\$209,443	\$0	\$519,802	\$0	\$0	28	35
Subtotal Future	\$1,986,183	\$622,795	\$24,371	\$1,240,675	\$0	\$98,342	1,652	
Grand Total	\$2,104,457	\$662,482	\$58,211	\$1,267,932	\$0	\$115,832	1,760	
Avg \$ / order	\$1,196							
Quotes	\$0							

PULSE offers Custom Tabs

In addition to the summary screen, you can create custom tabs to display the performance of selected customers, customer types, product categories, locations, sales persons, sales territories, etc.

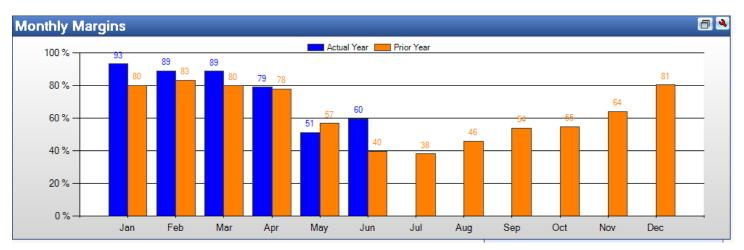


PULSE offers Expense Account monitoring

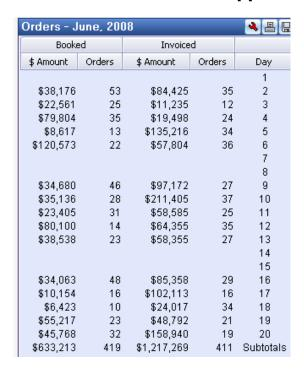
You select the accounts you want to monitor. You can drill-down into the details, choose the columns to be displayed and print/export to Excel/e-mail the results.



PULSE allows you to enlarge any graph for better viewing

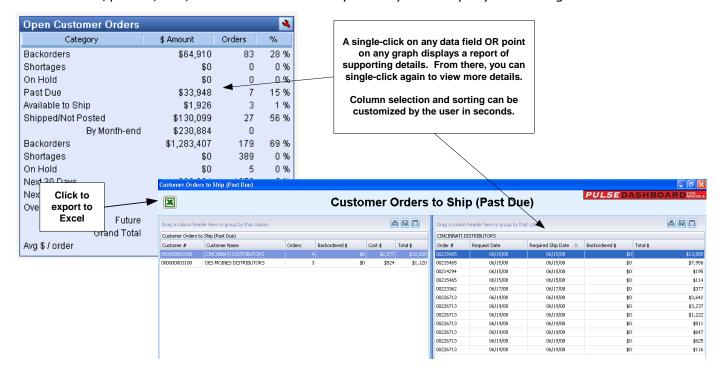


PULSE allows you to monitor orders booked & shipped real-time during the day



PULSE Dashboard offers One-click drill-down and custom report writer

Pulse offers 'One-click drill-down' on any screen or graph to view supporting details. The 'One-click custom report writer' allows each user to quickly add or remove columns, change sorting and export the results to Excel/printer/PDF/e-mail in seconds. Anyone in your company can now generate custom views.



For more information or a demonstration, call (513) 723-8091

In one afternoon, we can have PULSE installed and running at your office with your data. Ongoing enhancements as well as unlimited set-up, training and phone support are all included as part of our annual maintenance.

Leahy Consulting is an independent ERP consulting company with over 25 years of experience supporting and optimizing Macola® ERP systems. Leahy Consulting is not a Macola® software reseller or associated with ECi® Software.

Visit <u>www.PulseDashboard.com</u>

Copyright © 2018 by Leahy Consulting, Inc., 441 Vine Street - Suite 4100 Cincinnati, Ohio 45202 USA

