

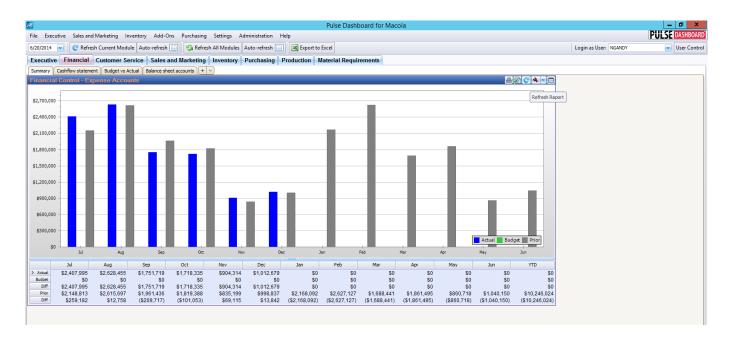
Take charge of your business with PULSE Dashboard Reporting Software

Financial Module

PULSE DASHBOARD is revolutionary software that lets you leverage your Macola® investment in a new way —with real-time display of vital business metrics, and detailed analysis with the click of a mouse. You will be able to track critical factors for your business, on-screen and real-time. Other PULSE modules include Financial, Customer Service, Sales and Marketing, Inventory, Purchasing, Production and Material Requirements.

PULSE Dashboard adds value to your Macola® investment

- Manage with real-time data, on-screen, company-wide, all the time
- Inconsistencies between reports from different departments are eliminated
- Important metrics not found in standard Macola® software
- One-click drill-down to view details & One-click report writer generates custom reports
- Export all data to Excel/printer/PDF/e-mail
- Installation & training in an afternoon

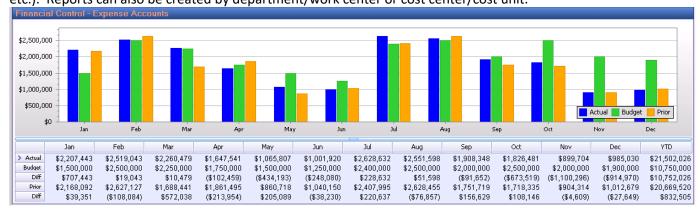


PULSE Financial Module provides enhanced reporting capabilities quickly and easily

- Accountants can guickly and easily choose the groups of accounts to track
- Graphs show month-by-month actual vs. budget vs. last year
- A Cashflow Forecast allows you to forecast your cash position into the future based on your current cash accounts, orders in the system and other expenses and revenue not tracked in your ERP system such as payroll expense, lease payments or other revenue
- An additional layer of security allows control by User what accounts may be accessed in Pulse Dashboard
- Drill-down into any group of accounts or individual accounts to view more details
- Anything shown on the screen can be exported to Excel or PDF, printed or e-mailed from PULSE Dashboard

PULSE Financial Module tracks Actual vs. Budget vs. Last Year

Using a range of accounts or a single account to view activity, reports can be created for month-by-month (actual vs. budget vs. last year) performance in both a graph and chart format. You can track any account be it expense, income or balance sheet accounts. Focus reports on certain problem areas (ex. roof repairs, travel expenses, etc.). Reports can also be created by department/work center or cost center/cost unit.



Drilldown on any value to see the detail entries for each account.

	icial Control - Expense ol - Expense Accounts (Jan - 2014)									
rag a column hear	der here to group by that column									
ccount #	△ Acct Desc	Profit Center #	Department :	Vend #	Vend Name			Cus Number	Cust Name	Total \$
6800000	Freight Charges	00000000	00000000	FEDEX1	FEDEX					\$324.9
7000000	Freight-In bound	00000000	00000000	ESTEX1	ESTES EXPRESS LINES					\$228.3
7000000	Freight-In bound	00000000	00000000	AVEEX1	AVERITT EXPRESS, INC.					\$7,429.5
000000	Freight-In bound	0000000	00000000	CENTR1	CENTRAL TRANSPORT					\$1,379.1
000000	Freight-In bound	00000000	00000000	CONBR1	CONTINENTAL BROKER	AGE, INC.				\$5,203.5
7000000	Freight-In bound	00000000	00000000	OVETR2	UPS FREIGHT					\$419.3
000000	Freight-In bound	00000000	00000000	PHOIN1	PHOENIX INTL FREIGHT SRVCS LTD					\$8,507.5
000000	Freight-In bound	00000000	00000000	R8LCA1	R & L CARRIERS, INC.					\$188.7
										\$2,207,443.1
	00000 AND Acct Desc = Freight Charges	: AND Profit Center # = 000000000	AND Department # = 0	0000000 AND Vend # = FEDEX	1 AND Vend Name = FEDEX A	ND Cus Number is NU	LL AND Cust Name is NULL			
/ag a column head	der here to group by that column									
end#	Vend Name	Tı	x Dt	△ Acct Desc	Δ	Account #	Profit Center #		Department #	Total \$
DEX1	FEDEX		1/18/14	Freight Charges		26800000	00000000		00000000	\$4
DEX1	FEDEX		1/31/14	Freight Charges		26800000	00000000		00000000	\$27

PULSE Financial Control maintains an "on-demand" Cashflow Forecast

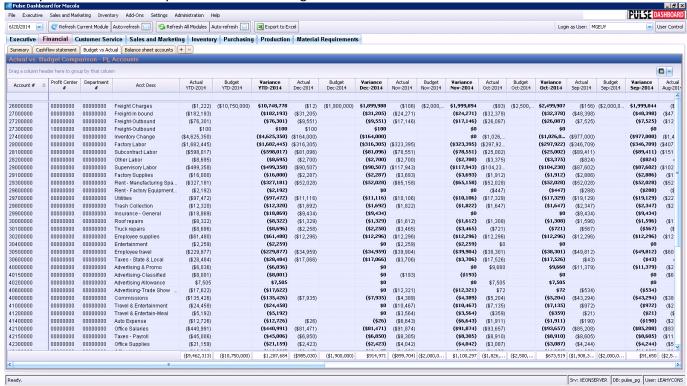
Based on the current Cash Account(s) balance and using information from Accounts Receivable, Accounts Payable, open Customer and Purchase Orders, Received/Not Invoiced POs a Cashflow Forecast is available any time. No more spending days or hours looking up values and adding them to a spreadsheet once a month for out of date information.

Drill down on totals to see the detail of the expense or revenue. Also add additional forecast expense or revenue not found in Macola such as Payroll expense or Lease Payments to the report. Create User Defined periods of time on the report not just monthly or weekly buckets of time. All of this is available to email or export to several formats directly from PULSE Dashboard.

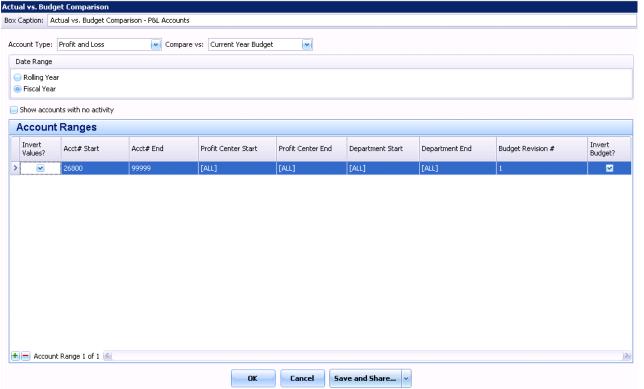
Cash Flow Forecast 🔠 🖺 🛣 👺 🛰 🛰										
Caption	\$ Totals	\$ Next 30 Days	\$ Next 60 Days	\$ Next 90 Days	\$ 6/21/2014	\$ 6/28/2014	\$ 7/5/2014	\$ 7/12/2014	\$ 7/19/2014	\$ Future
Current Cash Balance	\$828,732									
Accounts Receivable	\$2,258,977	\$2,021,048	\$237,928		\$513,649	\$105,969	\$184,705	\$585,882	\$600,515	\$268,256
Unshipped Customer Orders	\$2,104,539	\$127,911	\$338,081	\$914,051	\$486			\$38,650	\$87,044	\$1,978,360
Accounts Payable	(\$523,898)	\$188	(\$513,127)	(\$10,959)	\$188					(\$524,086)
Unreceived Purchase Orders	(\$1,145,958)	(\$336,183)	(\$238,467)	(\$528,452)	(\$59,398)	(\$4,485)	(\$255,019)	(\$17,281)		(\$809,775)
Received/Not Invoiced Purchase Orders	(\$430,810)	(\$88,360)	(\$163,435)	(\$178,696)	(\$9,315)		(\$1,706)	(\$692)	(\$76,648)	(\$342,450)
Loan Payments	(\$450,000)	(\$50,000)	(\$50,000)	(\$50,000)			(\$50,000)			(\$400,000)
Payroll Expense	(\$2,400,000)	(\$150,000)	(\$150,000)	(\$150,000)		(\$150,000)				(\$2,250,000)
Projected Cash Balance		\$2,353,336	\$1,814,317	\$1,810,260	\$1,274,341	\$1,225,826	\$1,103,807	\$1,710,366	\$2,321,276	\$241,581

PULSE Financial Control lets you view any G/L transaction

Using a range of accounts or a single account to view activity, reports can be created to compare the Current Year by Period to Last Year or Budget including displaying a variance. Drill-down capabilities allow further analyzation on any value. This can be by Fiscal Year or a Rolling Year.



Setup is quick and easy and each report many include different accounts, P/L or Balance views, comparisons and the choice of Fiscal or Rolling Year.



Please call our PULSE support desk us with questions and comments at (513) 723-8095 or Support@PULSEDashboard.com

We encourage your phone calls with suggestions for making our software work better for your organization. We also offer custom modifications, but if your suggestions will be applicable to other users, they are made at no charge.

Visit www.PULSEDashboard.com

Copyright Notice: © 2020 an unpublished work by Leahy Consulting Inc., Cincinnati, Ohio. Photocopying and sharing of this document is encouraged. Leahy Consulting is an independent ERP consulting firm and is not affiliated with Microsoft or Macola $\mathbb R$ software. We can be reached at (513) 723-8090.