

Take charge of your business with PULSE Dashboard & Analytics Software

Executive Module

PULSE DASHBOARD is revolutionary software that lets you leverage your Macola® investment in a new way —with a real-time display of vital business metrics and detailed analysis with the click of a mouse. You can track critical factors for your business onscreen and in real time. Other Dashboard modules include Financial, Customer Service, Sales and Marketing, Inventory, Purchasing, Production, and Material Requirements.

PULSE Dashboard adds value to your Macola® investment

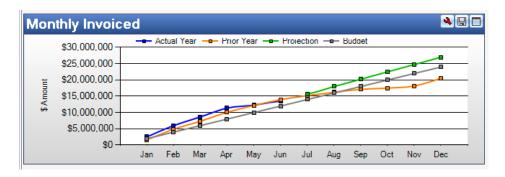
- Manage with real-time data, on-screen, company-wide, all the time
- Important metrics not found in standard Macola® software
- One-click drill-down to view the underlying details
- One-click report writer to select the report columns you need
- Export all data to Excel/printer/PDF/e-mail
- Installation & training in an afternoon



The Executive module offers:

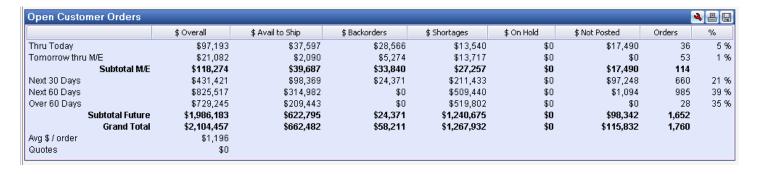
- Customer bookings & shipments tracking for this year vs. last year vs. budget
- Sales margin tracking
- Orders to be shipped by the end of the month to maximize revenue
- Aging of A/R, A/P and purchase orders
- Key balance sheet accounts monitoring
- General ledger expense account monitoring
- Custom Tabs for tracking the performance of critical customers, product categories, salespersons, sales territories, etc.

Track sales & bookings by day/month vs. last year vs. budget



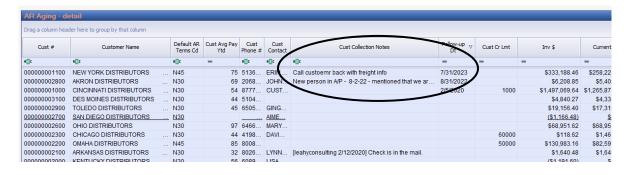
Focus your attention on orders to be shipped to maximize sales

To maximize your monthly sales, you must know the status of each unshipped order. PULSE Dashboard allows you to focus on unshipped orders.



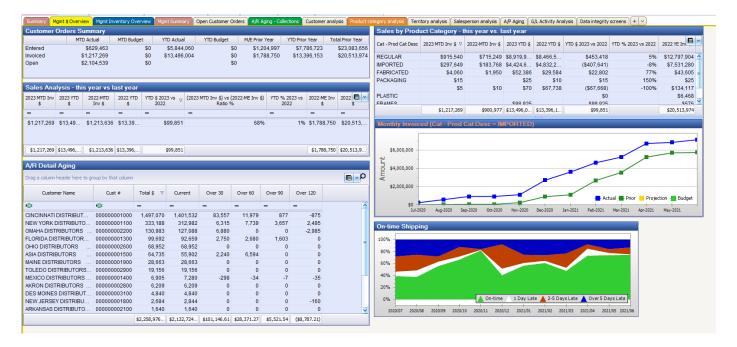
Accounts Receivable collections made easy

No more yellow Post-It notes for reminders and tracking. When calling customers to ensure timely payment, you know how tedious it can be to document a collections phone call and know when to call back if payment was not made. You can even e-mail the customer a statement while on the phone with them.



Custom Tabs

In addition to the standard screens, you can create your own custom tabs by copying and pasting them into a blank tab. This allows you to pinpoint the performance of selected customers, product categories, locations, salespersons, territories, etc.

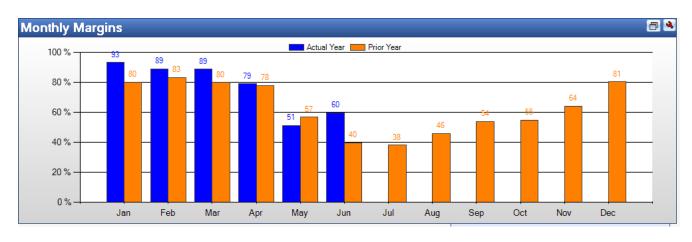


Expense Account monitoring

You select the accounts you want to monitor. You can drill down into the details, choose the columns to be displayed, and print/export to Excel/e-mail the results.



Enlarge graphs for better viewing

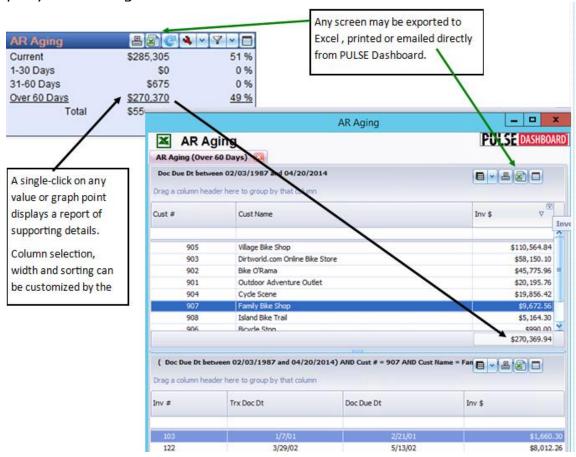


Monitor orders booked & shipped in real-time by day

Customer Orders - Jun, 2021					
Entered		Invoiced			
\$ Amount	Orders	\$ Amount	Orders	Credit Memo \$	Day
					1
\$38,176	53	\$84,425	35	\$0	2
\$22,561	25	\$11,235	12	\$0	3
\$79,804	35	\$19,498	24	\$0	4
\$8,617	13	\$135,216	34	\$0	5
\$120,573	22	\$57,804	36	(\$1,292)	6
					7
					8
\$34,680	46	\$97,172	27	(\$588)	9
\$35,136	28	\$211,405	37	\$0	10
\$23,405	31	\$58,585	25	(\$597)	11
\$80,100	14	\$64,355	35	\$0	12

PULSE Dashboard offers One-click drill-down and custom report writer

Pulse offers a "One-click drill-down" on any screen or graph to view supporting details. The "One-click custom report writer" allows users to quickly add or remove columns, change sorting, and export the results to Excel/printer/PDF/e-mail in seconds. Anyone in your company can now generate custom views.



For more information on any of our PULSE family of Macola® add-on software products, call (513) 723-8091

Leahy Consulting is an independent ERP consulting company with over 30 years of experience supporting and optimizing the Macola® ERP software. Leahy Consulting is not associated with ECi® Software.

Visit <u>www.PULSEDashboard.com</u>

Copyright © 2023 by Leahy Consulting, Inc. Cincinnati, Ohio 45208 USA

